Optus Digital Thumbprint

Hackers, scammers and fake friends on apps and games

Everyone loves apps and games, including hackers, scammers and fake friends. If you have a social media profile or an online gaming account, set your profile to private and think about what you share and with who. This will make it harder for anyone you don't know or want to know to pop up in your DMs.

Having a strong password is also a good safeguard so remember to have a different password for every app and game. Think a mix of upper and lower cases letters, characters and numbers and not your pets/besties name/your birthday.

This guide will show you how to:

- Create a strong password
- Set your accounts to private
- Keep your location private
- Block or remove followers
- Report inappropriate content
- Get more help if you need it



Why is this important?

Getting hacked means a total stranger can see all your personal information and photos, change your posts or profiles, or even pretend to be you online. Setting your account to private also makes it much harder for people you don't know to contact you, pretend to be your friend and send you pics or content that can make you feel uncomfortable or is inappropriate.

Ask Yourself

- Why do apps and games have age limits?
- Who can contact me if my profile is public?
- Who can contact me if my profile is private?
- What could I do if a stranger contacted me with content that made me uncomfortable?
- How could I protect myself from being contacted by strangers?
- Do I have a strong password?
- Do I understand what multi-factor authentication is and why it is used?

How to create a strong password

Strong passwords should have a mix of upper-case and lower-case letters, numbers and symbols in them.

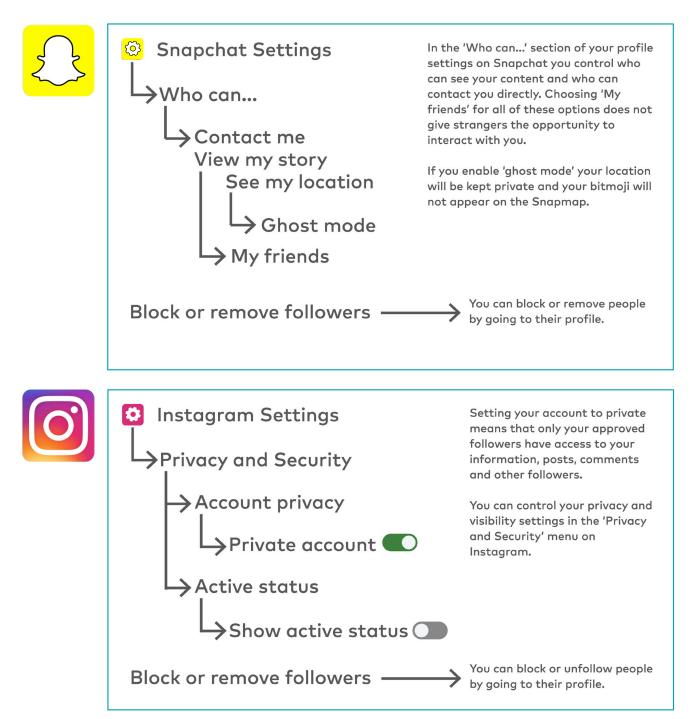
Make sure your password has nothing to do with your name, birthday or address.

Change your passwords regularly.

Use at least 10 characters, although the longer the better. Longer passwords take longer to crack.

Don't keep passwords on your phone or computer.

Exploring Privacy Settings on Popular Apps

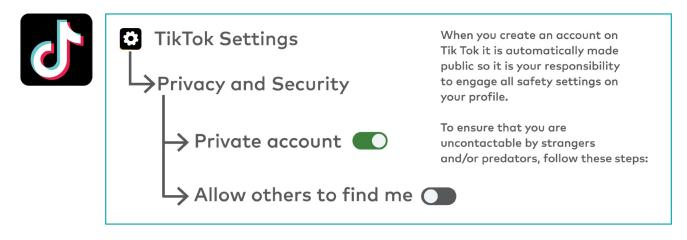


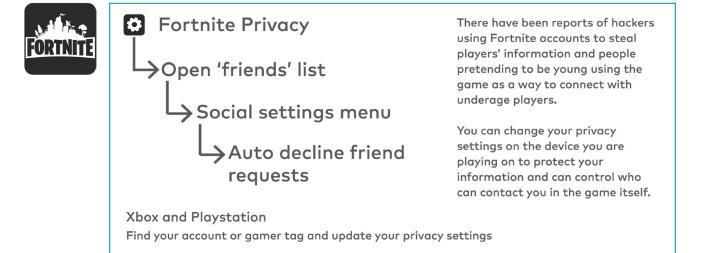


Optus Digital Thumbprint



Exploring Privacy Settings on Popular Apps

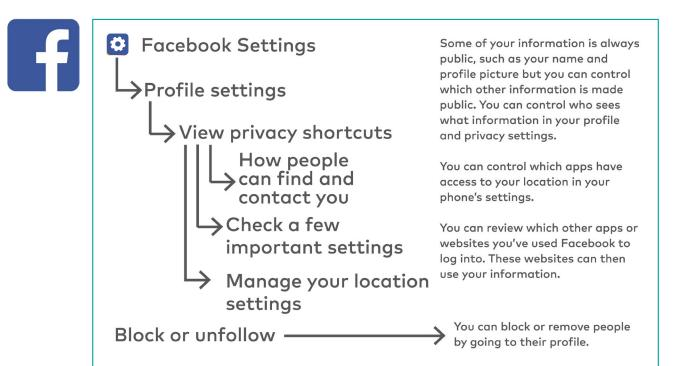




Optus Digital Thumbprint



Exploring Privacy Settings on Popular Apps



How to report inappropriate content

The eSafety Commissioner is Australia's national independent regulator for online safety. The Office of the eSafety Commissioner has developed an **eSafety Guide** with reporting links and information for a range of social media services, games, apps and sites. Reporting of inappropriate images, content, and cyberbullying can also be made directly to https://www.esafety.gov.au/report

What to do if you need more help

If you ever see or receive anything online that makes you feel unsafe or uncomfortable, you should discuss it with your friends or a trusted adult. You can also call Kids Helpline, Australia's only free, private and confidential 24/7 phone and online counselling service for 5 to 25 year olds. 1800 55 1800 kidshelpline.com.au

About Optus Digital Thumbprint

Optus Digital Thumbprint is a free and award-winning educational program that supports young people and families to be safe, responsible and positive online.

Since 2013, we've delivered workshops and developed digital tools that have educated more than 320,000 primary and secondary school students across Australia.